Low Power High Stability Low Phase Noise Miniature OCXO

Features and Benefits

Fundamental operation at up to 150MHz

High stability: up to ±5ppb from -40°C to +85°C Very Low Power Consumption: up to 180mW at +25°C

Low Phase Noise: -172dBc/Hz floor

Fast Warm-up: up to 30s

Low Aging: 0.1ppb/day, 0.015ppm/year Fundamental operation at up to 150MHz

Typical Applications

Portable Wireless Communication Battery Powered Applications Mobile Test Equipment Beacons & Rescue Systems

Description

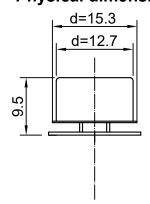
OCXO1615C-SMD series utilizes a special design, which results in radical reduction of the OCXO sizes, power consumption and warm-up time. Despite its very small sizes and extremely low power consumption these oscillators exhibit excellent frequency stability and low phase-noise level comparable with that of the high-end conventional OCXO designs. The OCXO1615C-SMD is among the world smallest high stability OCXOs.

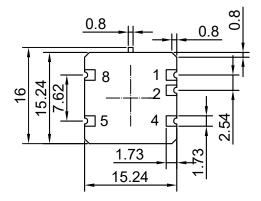
Mechanical Drawing & Pin Connections

Drawing No:

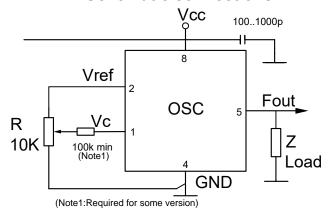
MD170017-1

Physical dimensions





Schematic connections



Pin	Signal
1	Electrical tuning
2	Reference voltage
4	GND
5	RF Out
8	+V Supply

Unit in mm 1mm = 0.0394 inches



Dynamic Engineers Inc.

2550 Gray Falls Dr., Suite#128, Houston, TX, 77077 TEL: 1-281-870-8822 EMAIL: Sales@DynamicEng.com

OCXO1615C-SMD

Low Power High Stability Low Phase Noise Miniature OCXO

Specifications

	illator	Sym	Condition		Value		Unit	Note
	fication	Sym	Condition	Min.	Тур	Max.		Note
Frequency		F_0		8.000		150.000	MHz	
RF Outpu	ıt				T	ı	1401	
	Load			10		15/5	KOhm pF	10/100 MHz
HCMOS	H-level voltage	V_{H}	$V_{CC} = 5V$ $V_{CC} = 3.3$	3.8 2.4			V	
(TTL) Option	L-level voltage	V_L				0.4	V	
Option	Duty cycle			45		55	%	
	Rise / Fall time					10/3	ns	10/100 MHz
Sine-	Level	L	$V_{CC} = 5V$ $V_{CC} = 3.3V$	+7 +4			dBm	
Wave	Load	R_L	30		50		Ohm	
Option	Harmonics level					-25	dBc	
	nonics level				none			
Power Su	ipply			4 ===	- 00			
Voltage		V_{cc}		4.75 3.15	5.00 3.3	5.25 3.45	V	
Power Co	nsumption		Warm-up state Steady-state, +25°C		180	1200	mW	10 MHz -40°C to +85°C
Warm-up	time	t _{up}	@+25°C to Δf/f=10ppb @+25°C to Δf/f=100ppb	30	120 60		s	Ref. to freq. after 15 min. work
Frequenq	y Control							
Control Vo	oltage	V _c	$V_{CC} = 5V$ $V_{CC} = 3.3V$	0 0		4.2 2.8	V	
Tuning Vo	oltage		Compliance with 10 years of aging	±300	±1000		ppb	positive slope
Reference	e Voltage	V_{ref}	$V_{CC} = 5V$ $V_{CC} = 3.3V$	4.1 2.7	4.2 2.8	4.3 2.9	V	
Frequenc	y Stability		100	2	2.0	2.0		
Initial Tole		$(f-f_0)/f_0$	$+25^{\circ}$ C, $V_{C}=0.5^{*}V_{ref}$		±0.1		ppm	
VS. Temp	erature		Ref. +25°C	±5			ppb	See ordering codes
VS Supply	y voltage		Ref V _{CC} typ		±2		ppb	
VS. Accel	eration		Worst direction	±0.2		±1.0	ppb/G	0-1KHz BW
Retrace			24h work after 24h off			±10	ppb	10 MHz
Phase No	oise							
			1Hz	-105/		-90/		
			10 Hz	-135/-100		-120/-90		40/400 5 5 5 5
Phase noi	ise		100 Hz	-155/-130		-145/-120	dBc/Hz	10/100 MHz
			1 kHz 10 kHz	-165/-155 170/ 170		-155/-150 165/ 165		$V_{CC} = 5V$
			10 kHz	-170/-170 -172/-172		-165/-165 -165/-165		
Allan Vari	ance		100 kHz	5		30	e-12	10 MHz
, mair vall	Per day			±0.1			ppb	10 MHz see
Aging	First year		After 30 days of operation	±0.015			ppm	ordering code



Dynamic Engineers Inc.

2550 Gray Falls Dr., Suite#128, Houston, TX, 77077 TEL: 1-281-870-8822 EMAIL: Sales@DynamicEng.com

OCXO1615C-SMD

Low Power High Stability Low Phase Noise Miniature OCXO

Environmental Conditions	
Parameter	Reference Std.
Operating temperature range	Please refer to the ordering options information below
Storage temperature range	-60°C to +85°C
Power Voltage	-0.5V to V _{CC} +20%
Control Voltage	-0.5V to 6V
Humidity	Non-condensing 95%
Mechanical Shock	Per MIL-STD-202, 30G half sine pulse, 11ms
Vibration	Per MIL-STD-202, 10G swept sine 10 to 2000 Hz
Soldering Conditions	Hand solder only – not reflow compatible 260°C 10s (on pins)
Washing Conditions	Washing with water or alcohol based detergent allowed only with final enough drying stage

Note: Airflow velocity: 0.5m/s MAX.

Ordering Information

OCXO1615C-SMD -	xxMHz	Х	Х	Х	Х	Х
Group		1	2	3	4	5

For example, OCXO1615C-SMD-10MHz-2-10-2-1-1 denotes the OCXO has the following specifications:

Temperature Range -10°C to +60°C

Stability Over Temperature ±10ppb

Aging per day / year 0.2ppb / 0.02ppm

 $\begin{array}{lll} \text{Supply Voltage} & 5.0 \text{V} \pm 5\% \\ \text{Output} & \text{HCMOS} \\ \text{Frequency} & 10 \text{MHz} \end{array}$

1	Temperature Range
Code	Specification
1	0°C+50°C
2	-10°C+60°C
3	0°C+70°C
4	-20°C+70°C
5	-30°C+70°C
6	-40°C+85°C
7	-55°C+85°C
8	-60°C+85°C

2	Stability Over Temperature			
		Available	temperature	
Code	Specification	range co	de	
		10MHz	100MHz	
-	-	-	-	
3	±3.0 ppb	1 to 2	-	
5	±5.0 ppb	1 to 6	-	
10	±10 ppb	1 to 7	1 to 2	
20	±20 ppb	1 to 8	1 to 5	
30	±30 ppb	1 to 8	1 to 6	
50	±50 ppb	1 to 8	1 to 7	
100	±100 ppb	1 to 8	1 to 8	

3	Aging per day/year, ppb/ppm			
Code	Spec	Specification		
1	0.1/0.015			
2	0.2/0.02	<=10MHz		
3	0.3/0.03			
4	0.5/0.05	<=20MHz		
5	1/0.1	<=40MHz		
6	1.5/0.15	<=50MHz		
7	2/0.2	<=120MHz		
8	3/0.3	<=120MHz		
9	5/0.5	<=150MHz		

4	Supply voltage
Code	Specification
1	+5V ±5%
2	+3.3V ±5%

5	Output
Code	Specification
1	HCMOS
2	Sine wave