

Dynamic Engineers Inc.

2550 Gray Falls Dr., Suite#128, Houston, TX, 77077 TEL: 281-870-8822EMAIL:Sales@DynamicEngineers.com

C7LC&) &&G

10MHz Oven Controlled Crystal Oscillator

Features and Benefits

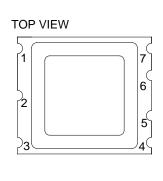
10MHz typical output
Operating temperature -40°C to +85°C
Less than +/- 0.5 ppb per day aging
Less than +/- 50 ppb per year aging
25.4 x 22.1 x 11.0 mm typical

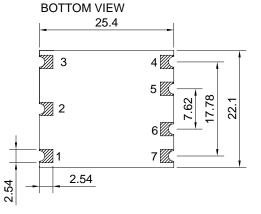
Typical Applications

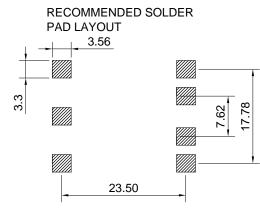
SDH/SONET, Telecommunication base station Test and measurement equipment Synthesizer, Digital switch, Reference Timing Circuit

Mechanical Drawing & Pin Connections

Drawing No: MD160044-1









Pin	Signal
1	Control Voltage
2	Reference Voltage
3	vcc
4	RF Output
5	Oven Monitor or NC
6	NC
7	GND

Unit: mm 1mm=0.039inch

3



Dynamic Engineers Inc.

2550 Gray Falls Dr., Suite#128, Houston, TX, 77077 TEL: 281-870-8822EMAIL:Sales@DynamicEngineers.com

C7 LC&) &&G 10MHz Oven Controlled Crystal Oscillator

Specifications

	OCXO	Come	9 11.1	Value			11-2	,, ,
Specification		Sym	Condition	Min.	Тур.	Max.	Unit	Note
Frequency	Range	F ₀			10.000000		MHz	
RF Output							•	
Output Waveform					Rectangular			
Level					HCMOS			
Output Lev	el"1"			+2.4	+3.3		V	
Output Lev	el"0"					+0.4	V	
Load					15		pF	
Duty Cycle			@+1.4V	45	50	55	%	
Spurious						-60	dBc	
Power Sup	pply							
Voltage		Vcc		3.135	3È ⅓‱‱ 1465 V		V	Í V input voltage is available.
Current			Warm-up			1000	mA	
Power			Steady State			1.2	W	@+25°C
Reference	Voltage		,				•	
Reference				2.7	2.8	2.9	V	
Load				9			Kohm	
Frequency	Control*			_			-	
Tuning Range			VCO @0			-0.5	ppm	
			- -			-0.5		
0 11/1		.,	VCO @+2.8V	+0.5		0.0	ppm	
Control Voltage		Vc		0	1.4	2.8	V	
Slope				100	Positive		14.1	
Input Impedance				100			Kohm	
Vs. Ambient			0°C to +70°C			+/-10	ppb	Ref. to +25°C Refer to Freq Stability Vs Temp. Range table.
Vs. Supply Voltage Change			+/-5% change			+/-0.5	ppb	
Warm-up			In 2 minutes @+25°C			+/-10	ppb	Ref. to 1hour
	Per Day		After 30 Days			+/-0.5	ppb	
Aging	Per Year					+/-50	ppb	
	10 Years					+/-0.4	ppm	
Phase Nois	se							
Phase Noise			@10Hz			-115	dBc/Hz	
			@100Hz			-130	dBc/Hz	
			@1KHz			-140	dBc/Hz	
			@10KHz			-150	dBc/Hz	

Table 1:

Temperature Range vs. Stability Availability												
Temperature range (°C)	±5ppb	±10ppb	±20ppb	Control Voltage	Reference Voltage							
-30 to +70	Available	Available	Available	2.5V	N/A							
-40 to +85	Available	Available	Available	2.5V	N/A							