

Dynamic Engineers Inc.

2550 Gray Falls Dr., Suite#128, Houston, TX, 77077 USA TEL: 1-281-870-8822 EMAIL:Sales@DynamicEng.com

Features and Benefits

Wide frequency range up to 3 decimals from 8MHz to 150MHz Special Extended temperature operation to -55°C or -60°C High stability: up to ±2ppb from -40°C to +85°C As low as ±20ppb stability at extreme cold limits Very Low Power Consumption: 0.18W at +25°C Low Phase Noise: -172dBc/Hz floor Fast Warm-up: 60s-typical, 30s-optional Low Aging: 0.1ppb/day, 15pp/year Available SMD or 14DIP compatible 9.5mm Height Packaging

Typical Applications

Synthesizers Portable Wireless Communication Battery Powered Applications Mobile Test Equipment

Description

OCXO3307C-ET series utilizes the internal heating resonator (IHR) technology incorporating the whole oven system together with the crystal plate inside the vacuum holder. Such OCXO concept results in radical reduction of its volume, power consumption and warm-up time.

The OCXO3307C-ET incorporates improved oscillator circuitry providing essentially better temperature stability at the same miniature sizes, extremely low power consumption and low phase-noise level.

Mechanical Drawing & Pin Connections

Drawing No:MD140076-3

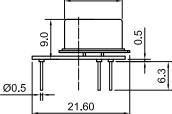
10K

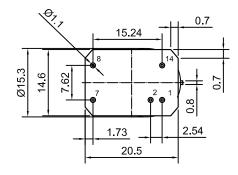
Vref

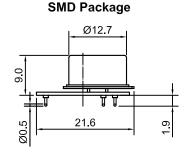
100K

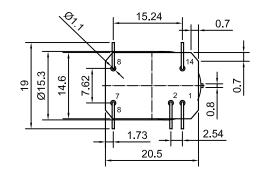
Vc











Mir	n.* L				
		,			
	Pin Signal				
	1	Electrical tuning			
	2 Reference voltage				
	7	GND			
	8	RF Out			
	14	+V Supply			

Schematic connections

14

OSC

Vcc 1100..1000p

GND

Out

| R∟

ш

Unit : mm 1mm=0.0394inch

Dynamic Engineers, Inc.

Rev.1

Dynamic Engineers reserves the right to make changes to the company datasheet(s) along with other information contained inside; such as data tables and graphs without notification to potential customers who may have earlier revisions in their possession. 3



Dynamic Engineers Inc.

2550 Gray Falls Dr., Suite#128, Houston, TX, 77077 USA TEL: 1-281-870-8822 EMAIL:Sales@DynamicEng.com

Specifications

Oscillator		0	Condition	Value					
Specification		Sym		Min.	Тур	Max.	Unit	Note	
Frequency Range		F ₀		8.000		150.000	MHz		
RF Output									
Output Wav	e Form			S	Sine wav	е			
	Level	L	V _{cc} =5V V _{cc} =3.3V	+7 +4			dBm		
Sine-Wave Option	Load	RL			50		Ohm		
Option	Harmonics level					-25	dBc		
Sub-Harmo	nics level				none		dBc		
Power Sup	ply								
Voltage		V _{cc}		4.75 3.15	5.00 3.3	5.25 3.45	V		
Power Consumption			Warm-up state Steady-state+25°C		180	1200	mW	10 MHz -40°C to 85°C	
Warm-up time		t _{up}	@+25°C to Δf/f=1e-8 @+25°C to Δf/f=1e-7	30	120 60		S	Ref. to freq. after 15 min. work	
Frequency	Control								
Control Voltage		Vc	V _{cc} =5V V _{cc} =3.3V	0		4.3 3.0	V		
Tuning Voltage			Compliance with 10 years of aging	±0.3	±1.0		ppm	positive slope	
Reference Voltage		V _{ref}	V _{CC} =5V V _{CC} =3.3V	4.0 2.5		4.3 3.1	V		
Frequency	Stability								
VS. Tolerar	nce	$(f-f_0)/f_0$	+25°C, V _C =0.5*V _{ref}		±0.1		ppm		
VS. Temperature			Ref. +25°C	<u>+2</u>			ppb	See ordering codes	
VS Supply voltage			Ref V _{cc} typ		±2		ppb		
VS.Accelera			Worst direction	±0.3	±1.0		ppb/G		
Retrace			24h work after 24h off			±10	ppb	10 MHz	
Phase Nois	se								
			1Hz	-105/		-90/			
			10 Hz	-135/-100		-120/-90			
Phase noise			100 Hz	-155/-130		-145/-120		10/100 MHz	
			1 kHz	-165/-155		-155/-150		V _{CC} =5V	
			10 kHz	-170/-170		-165/-165			
			100 kHz	-172/-172		-165/-165			
Allan Variance			1 s	3		40	e-12	10 MHz	
Aging	Aging Per day First year		See Order Options for Aging as Function of Operating Frequency.						
	i not your	1							



Dynamic Engineers Inc.

2550 Gray Falls Dr., Suite#128, Houston, TX, 77077 USA TEL: 1-281-870-8822 EMAIL:Sales@DynamicEng.com

Specifications

Environmental Conditions					
Parameter	Reference Std.				
Operating temperature range	Please refer to the ordering options information below				
Storage temperature range	-60°C to +85°C				
Power Voltage	-0.5V to V _{CC} +20%				
Control Voltage	-0.5V to 6V				
Humidity	Non-condensing 95%				
Mechanical Shock	Per MIL-STD-202, 30G half sine pulse, 11ms				
Vibration	Per MIL-STD-202, 10G swept sine 10 to 2000 Hz				
Soldering Conditions	Hand solder only – not reflow compatible 260°C 10s (on pins)				
Washing Conditions	Washing with water or alcohol based detergent allowed only with final enough drying stage				

Ordering Opt	ions Codes							
Part Number: OCXO3307C-ET-xxx.yyyMHz-Z-W-S-A								
Codes	Description	Ordering Options						
ххх.ууу	Operating Frequency up to 3 decimals	8.000 to 150.000						
Z	Power Supply	1 = 5V 2 = 3.3V						
W	Operating Temperature Range	$1 = -40^{\circ}C \text{ to } +85^{\circ}C$ 2 = -55^{\circ}C \text{ to } +85^{\circ}C 3 = -60^{\circ}C \text{ to } +85^{\circ}C						
S	Stability over Operating Temperature	$20 = \pm 20 \text{ ppb}$ $30 = \pm 30 \text{ ppb}$ $50 = \pm 50 \text{ ppb}$ $100 = \pm 100 \text{ ppb}$						
A	Yearly Aging based on operating frequency	$1 = \le 10 \text{ MHz}$; less than ±30 ppb/year $2 = \le 20 \text{ MHz}$; less than ±50 ppb/year $3 = \le 40 \text{ MHz}$; less than ±100 ppb/year $4 = \le 100 \text{ MHz}$; less than ±200 ppb/year $5 = \le 150 \text{ MHz}$; less than ±500 ppb/year						
SMD or DIP	Packaging	Either SMD or DIP added to the end of part number at the time of order placement						
Example : OC	CXO3307C-ET-149.152MHz-1-3-100-5 with SM	D package						
Code	Description	Value						
149.152	Operating Frequency	149.152 MHz						
1	Power Supply	+5V						
3	Operating Temperature Range	-60°C to +85°C						
100	Stability over Operating Temperature	±100 ppb						
5	Yearly Aging based on operating frequency	≤500 ppb per year						

With SMD

Packaging style

SMD package