Features and Benefits

Frequency range: 8-100MHz

Supply voltage: 5.0V Steady current: 180mW Typ Output waveform: HCMOS(TTL)

Frequency stability vs. operating temperature: ±10ppb

Aging: 0.015ppm Min. per year Phase noise@100KHz:-163dBc/Hz Operating temperature: -40°C to +85°C

Size: 16x15x7.5mm

Typical Applications

Portable Wireless Communications Mobile Test equipment Beacons & Rescue systems Battery Powered Applications

Description

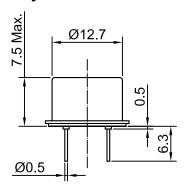
The crystal plate inside the TO-8 vacuum holder. Such approach results in radical reduction of the OCXO sizes, power consumption and warm-up time. In spite of very small sizes and extremely low power consumption these oscillators exhibit excellent frequency stability and low phase-noise level comparable with that of the high-end conventional OCXO designs.

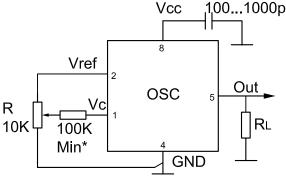
Mechanical Drawing & Pin Connections

Drawing No:

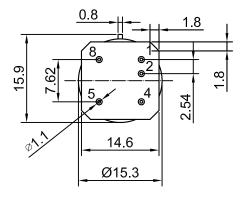
MD200049-1

Physical dimensions





* Required for some version



Pin	Signal
1	Electrical tuning
2	Reference voltage
4	GND
5	RF Out
8	+V Supply

Unit in mm 1mm = 0.0394 inches

Notes:

- 1. The 7.5mm height not for all frequencies. Please contact us for the detail information.
- 2. We reserves the right to reduce the external dimensions without changing of connecting dimensions.



Dynamic Engineers Inc.

2550 Gray Falls Dr., Suite#128, Houston, TX, 77077 USA TEL: 1-281-870-8822 EMAIL: Sales@DynamicEng.com

OCXO3320AW_5V W|dæ&[;ÁÚ[;^\ÁT ð ðæc \^Æ[;ÁÚ|[-ð^ÁJÔÝUÆ

Specifications

Oscillator	Sym	Condition	Value			Unit	Note		
Specification			Min.	Тур.	Max.				
Frequency Range	Fnom		8		100	MHz			
RF Output	T		T				T		
Signal Waveform			HCMOS(TTL)						
Load	R∟		10kohm//5pf (10kohm//15pf)			100MHz (10MHz)			
H-Level Voltage	V _H	Vcc=5V	3.7			V			
L- Level Voltage	V_L				0.4	V			
Duty Cycle			45		55	%			
Rise/Fall time				10/3		ns	10MHz/100MHz		
Power Supply									
Reference Voltage	Vref	Vcc=5V	4.0	4.2	4.3	V			
Supply Voltage	V _{cc}		4.75	5.0	5.25	V			
Warm-up Time	Tup	at +25°C to Δf/f=1e-7	30	60		sec	ref. to freq. after15 min. of operation		
	Гир	at +25°C to Δf/f=1e-8		120		sec			
Power Consumption		Steady state, +25°C		180		mW	10MHz, -40°C -+85°C		
		Warm-up			1200	mW			
Frequency Adjustment	t Range								
Electronic Frequency Control (EFC)		Compliance with 10 years of aging	±0.3	±1.0		ppm			
EFC voltage	Vc	Vcc=5V	0		4.2	V			
EFC Slope				positive					
Frequency Stability									
Versus Operating Temperature Range		ref. 25°C, air flow 0.5 m/s max.	±10			ppb	Pls consult our sales		
Initial Tolerance	(f-f0)/f0	+25°C, Vc=0.5*Vref		±0.1		ppm			
Versus supply voltage	(- /	ref Vcc typ		±2		ppb			
G – sensitivity		worst direction, 0 – 1kHz vibration BW (for 0 – 2kHz BW consult our sales)	±0.2	±1.0		ppb/G			
Retrace		24h work after 24h off			±10	ppb	10MHz		
Aging Per Day		after 30 days of	±0.1			ppb	Pls consult our		
Aging 1st Year		operation	±0.015			ppm	sales		
Allan Variance		1s	5		30	e-12	10MHz		
SSB Phase noise		1Hz	-100/		-85/	dBc/Hz	10/100MHz Vcc=5V		
		10Hz	-130/-95		-115/-85	dBc/Hz			
		100Hz	-148/-125		-143/-115	dBc/Hz			
		1kHz	-155/-150		-150/-145	dBc/Hz			
		10kHz	-163/-163		-160/-158	dBc/Hz			
		100kHz	-163/-163		-160/-160	dBc/Hz			
Environmental, Mechar	nical Condit	ions							
Operating temperature range	-40°C to 85	5°C							
Storage temperature range	-60°C to 85°C								
Humidity	Non-condensing 95%								
	1								