Ultra-low Power Crystal Oscillator

Features and Benefits

Frequency range: 1MHz to 50MHz Supply voltage: 0.9V/1.2V/1.5V

Current: 1.5mA Max.

Frequency stability vs. temperature: ±25PPM-50PPM

Aging: ±3PPM per year

Operating temperature: -40°C to +85°C

Size: 2.5x2.0x0.81 mm

Typical Applications

- IoT
- Mobile Phones
- Ultra-small Notebook PC
- Digital Camera
- Wearable Device
- Digital Consumer Electronics
- Sport Video Cams

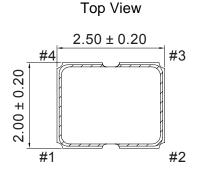
Description

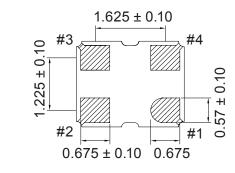
XO2520BM01-LP is the low power crystal oscillator. The power consumption can less than 1.8mA. It can be widely used in the low power consumption applications.

Mechanical Drawing & Pin Connections

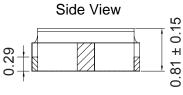
Drawing No:

MD220022-1





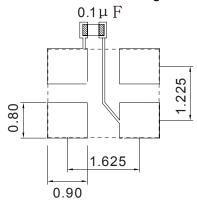
Bottom View



_			
	Pin# Function		
	1	Tri-state	
	2	GND	
	3	Output	
	4	Vcc	

Unit in mm 1mm = 0.0394 inches

Recommended Soldering Pattern



To ensure optimal oscillator performance, place a by-pass capacitor of 0.1uF as close to the part as possible between Vcc and GND PAD

XO2520BM01-LP

Ultra-low Power Crystal Oscillator

Specifications

Oscillator		O and History	Value			Unit	Note
Specification	Sym	Condition	Min.	Тур.	Max.		
Operational Frequency	f ₀		1		50	MHz	
RF Output							
Output Waveform				CMOS			
Load				15		pF	
Duty Cycle			45		55	%	
		1MHz≤f₀<10MHz			4	ns	For 0.9V
Rise & Fall Time		10MHz≤f ₀ <20MHz			3	ns	supply
		20MHz≤f₀<50MHz			2	ns	voltage
Startup Time		-			4	ms	
Tri-State		Enable (High voltage or floating)	0.7 Vcc			V	
(Input to Pin1)		Disable (Low voltage or GND)			0.3 V _{cc}	V	
Startup Time					4	ms	
Power Supply							
Voltage	Vcc	±5%		0.9/1.2/1.5		V	See ordering section
		At 15pF load			1.5	mA	
		1MHz≤f₀<10MHz No load condition			0.9	mA	For 0.9V
Current		10MHz≤f₀<20MHz No load condition			1	mA	supply voltage
		20MHz≤f₀<50MHz No load condition			1.2	mA	
Stand by Current					100	uA	
Frequency Stability							
Versus Temperature		@-40°C to +85°C with reference to +25°C			±50	ppm	See ordering section
Aging@+25°C		1 st year			±3.0	ppm	
Phase Noise	Naiss	1KHz		-130			
At V _{cc} =1.2V,			10KHz -140		dBc/Hz		
24MHz Frequency		100KHz -148		UDC/11Z			
		1MHz		-152			
Period Jitter (Pk-Pk)					40		ps
RMS Phase Jitter		Integrated 12kHz to 20MHz			1		ps
Environmental Condition							
Operating temperature ra		-40°C to +85°C					
Storage temperature range	ge	-55°C to +125 °C					

XO2520BM01-LP Ultra-low Power Crystal Oscillator

Ordering Information

XO2520BM01-LP	-	01	02	03
Group		C	ode	

For example, XO2520BM01-LP-211 denotes the XO has the following specifications:

Temperature Range: -20°C to +70°C

Stability Over Temperature: ±25 ppm Supply Voltage: ±25 ppm 0.9V

01	Temperature Range		
Code	Specification		
1	-10°C to +60°C		
2	-20°C to +70°C		
3	-40°C to +85°C		

02	Frequency Stability		
Code	Specification		
1	±25 ppm		
2	±50 ppm		

03	Supply Voltage		
Code	Specification		
1	0.9 V		
2	1.2 V		
3	1.5 V		

Frequency Stability vs. Temperature

Temperature Range	Frequency Stability			
[°C]	±25 ppm	±50 ppm		
-10°C to +60°C	Available	Available		
-20°C to +70°C	Available	Available		
-40°C to +85°C	On Request	Available		