

Dynamic Engineers Inc.

2550 Gray Falls Dr., Suite#128, Houston, TX, 77077 USA TEL: 1-281-870-8822 EMAIL: Sales@DynamicEng.com

J7C%8%86E!%8\$\$A<n!&+\$\$A<n!5 1200-2700MHz Voltage Controlled Oscillator

Features and Benefits

Frequency range: 1200-2700MHz

Supply voltage: 12V Current: 40mA Max.

Output power: +12dBm Max. Tuning voltage: 0V to 22V

Phase noise: -109dBc/Hz@100KHz Operating temperature: -40°C to +85°C

Size: 12.7x12.7x3.9mm

Typical Applications


SATCOM Receiver Radio **MMDS** Radar Test Equipment

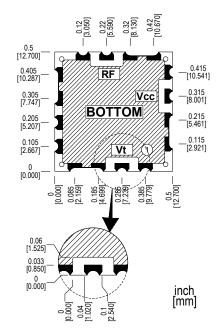
WiMax

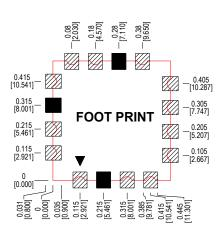
Mechanical Drawing & Pin Connections

Drawing No:

MD140084-2







PIN CONNECTIONS				
2	Vt			
10	RF Out			
14	Vcc			
Others	GND			



Dynamic Engineers Inc.

2550 Gray Falls Dr., Suite#128, Houston, TX, 77077 USA TEL: 1-281-870-8822 EMAIL: Sales@DynamicEng.com

J7C%8/86 E!%\$\$\$A < n! &+\$\$A < n!5
1200-2700MHz Voltage Controlled Oscillator

Specifications

Parameter		Units	Min.	Typical	Max.
Operating Frequency Range		MHz	1200		2700
Power Supply (Vcc)	Voltage	Vdc		12	
	Current	mA			40
Output Power		dBm	+6.0	+9.0	+12.0
Output Impedance		Ω		50	
Phase Noise	@10kHz offset	dBc / Hz		-85	
Phase Noise	@100kHz offset	dBc / Hz		-109	
Tuning Voltage (Vt)		V	0		+22
Tuning Voltage Sensitivity (Kv)		MHz / V		15-200	
2nd Harmonic Suppression		dBc		-12	
Pushing Figure		MHz / V		5	
Pulling Figure		MHz		15	
Input Capacitance		pF		100	
Operating Temperature Range		°C	-40		+85